Network Working Group Request for Comments: 3538 Category: Informational Y. Kawatsura Hitachi June 2003

Secure Electronic Transaction (SET) Supplement for the v1.0 Internet Open Trading Protocol (IOTP)

Status of this Memo

This memo provides information for the Internet community. It does not specify an Internet standard of any kind. Distribution of this memo is unlimited.

Copyright Notice

Copyright (C) The Internet Society (2003). All Rights Reserved.

Abstract

This document describes detailed Input/Output parameters for the Internet Open Trading Protocol (IOTP) Payment Application Programming Interface (API). It also describes procedures in the Payment Bridge for the use of SET (SET Secure Electronic Transaction) as the payment protocol within Version 1.0 of the IOTP.

### Table of Contents

1.	Introduction
	1.1 Objectives of this Document
	1.2 Scope of this specification
	1.2.1 The version of IOTP specification
	1.2.2 The version of SET specification4
	1.2.3 The version of IOTP Architecture document4
	1.3 Audience
	1.4 Notation
	1.5 Terminology
2.	Requirements & Development Policy4
3.	Business Models
	3.1 Entity models between SET and IOTP5
	3.2 Role of Participants5
	3.3 Scope of Transaction Types
	3.4 Types of transaction not in scope
4.	Architecture of SET/IOTP7
5.	Trading Types of SET/IOTP7
	5.1 Baseline Purchase7
	5.2 Cash Advances
	5.3 Status Inquiry

Kawatsura

Informational

[Page 1]

6.	Gene	eral Flow of SET/IOTP	.8
	6.1	Baseline Purchase	.9
		6.1.1 Brand Independent Baseline Purchase	.9
		6.1.2 Brand Dependent Baseline Purchase	13
	6.2	Cash Advances	14
	6.3	Status Inquiry	15
7.		P Payment APIs	
		Brand Compilation Related API Calls	
		7.1.1 Find Accepted Payment Brand	
		7.1.2 Find Accepted Payment Protocol	
		7.1.3 Get Payment Initialization Data	18
		7.1.4 Inquire Authentication Challenge	19
		7.1.5 Authenticate	
		7.1.6 Check Authentication Response	
	72	Brand Selection Related API Calls	
	, <b>.</b> _	7.2.1 Find Payment Instrument	
		7.2.2 Check Payment Possibility	
	73	Payment Transaction Related API Calls	
	1.5	7.3.1 Start Payment Consumer	
		7.3.2 Start Payment Payment Handler	
		7.3.3 Resume Payment Consumer	
		7.3.4 Continue Process	
		7.3.5. Change Process State	
	74	General Inquiry API Calls	
	/•1	7.4.1 Payment Instrument Inquiry	
		7.4.2 Inquire Pending Payment	
		7.4.3 Remove Payment Log	
	75	Payment Related Inquiry API Calls	
	1.5	7.5.1 Check Payment Receipt	
		7.5.2 Expand Payment Receipt	
		7.5.3 Inquire Process State	
		7.5.4 Start Payment Inquiry	
		7.5.5 Inquire Payment Status	
8	ናፑጥ	dependent Process	
0.	8 1	Relationships between them for IOTP Purchase/Cash Advances.	30
		Definition of Identifiers	
	0.2	8.2.1 Definition of BrandId	
		8.2.2 Definition of ProtocolBrandId	
		8.2.3 Definition of Protocolld	
		8.2.4 Relationship between Ids	
	83	Process prior to Payment	
	0.5	8.3.1 FindAcceptedPaymentProtocol Function	
		8.3.2 FindPaymentInstrument Function	
		8.3.3 GetPaymentInitializationData Function	36
	84	Process of Payment	
	0.1	8.4.1 StartPaymentConsumer Function	
		8.4.2 StartPaymentPaymentHandler Function	
		8.4.3 ContinueProcess Function (Consumer Side)	
		Companies Drack Companies Drack	

Kawatsura

Informational

[Page 2]

0	4	4	<b>d</b> +

		8.4.4 ContinueProcess Function (Payment Handler Side)43
		8.4.5 InquireProcessState Function45
	8.5	Payment Receipt45
		8.5.1 CheckPayReceipt Function45
		8.5.2 ExpandPayReceipt Function45
	8.6	Status Inquiry46
	8.7	Resume Process
	8.8	SET Scheme Specific Authentication on IOTP47
	8.9	SET Bridge ProcessState
		8.9.1 SET Bridge ProcessState of Consumer
		8.9.2 SET Bridge ProcessState of Payment Handler
	8.10	) Relationship between Pay Step and Deliv Step on SET/IOTP49
		L Completion Code
		2 PercentComplete
		3 Severity
9		or Handling
2.		Types of Errors
		IOTP Level Error (OAC Error)
		IOTP Level Error (SET Bridge Error)
		SET Level Error (SET Technical Error)
	J.1	9.4.1 SET Initiation Error
		9.4.2 SET Transaction Error
	0 5	SET Level Error (SET Business Error)
10		curity Considerations
11.		ferences
		NA Considerations
13.	-	knowledgement
14.		chor's Address
15.	. Ful	ll Copyright Statement56

1. Introduction

This chapter describes the outline of this document.

1.1 Objectives of this Document

This document describes how SET (SET Secure Electronic Transaction) works within the IOTP (Internet Open Trading Protocol).

- 1.2 Scope of this specification
- 1.2.1 The version of IOTP specification

This document is written based on IOTP Version 1.0 [RFC 2801].

Kawatsura

Informational

[Page 3]

1.2.2 The version of SET specification

This document is written based on SET Version 1.0 [SET].

1.2.3 The version of IOTP Architecture document

This document is written based on IOTP Payment API document Version 1.0 [IOTP Payment API].

1.3 Audience

This document is indented for readers who are familiar with the following documents:

- 1) IOTP Specification Version 1.0 [RFC 2801]
- 2) SET Specification, in particular Book 2:Programmer's Guide and Book3:Formal Protocol Definition,
- 3) External Interface Guide to SET Secure Electronic Transaction
- 4) Internet Open Trading Supplement: Architecture and Payment API
  [IOTP API]

1.4 Notation

SET Messages and Elements are described with the prefix "SET".

- Examples: SET PRes SET OD SET SaleDetail
- 1.5 Terminology

This document uses the following terms:

SET/IOTP The specification described in this document. SET related message Both SET Messages and SET Initiation Messages

2. Requirements & Development Policy

This chapter describes the requirements and development policies of SET/IOTP.

The requirements of SET/IOTP are as follows:

o To be based on SET specifications. Interoperability at the payment level must be maintained.

Kawatsura

Informational

[Page 4]

- o To not enforce modifications which are specific to SET/IOTP. General features of IOTP should not be tampered with to cater to a particular payment method.
- To keep integrity between IOTP and SET. Inconstancy must not be raised between IOTP and SET elements when they have the same meaning.

The development policy of SET/IOTP is as follows:

- o To minimize the number of message round trips
- o To minimize the length of messages
- 3. Business Models

This chapter describes the difference in entity models between SET and IOTP, the definitions of Trading Roles in SET/IOTP, and the scope of SET/IOTP.

3.1 Entity models between SET and IOTP

The following table describes how SET and IOTP entities correspond to each other.

IOTP Entit	У	SET Entity
Consumer	<>	Card Holder
Merchant	<>	Merchant (Initiation)
Payment Handl		Merchant (Payment)
Delivery Hand	ller<>	None
None	<>	Acquirer

Figure 1 Entity Models between SET and IOTP

3.2 Role of Participants

The following table describes the trading roles in SET/IOTP.

Trading Roles Role Consumer An Individual who purchases goods and/or services, and pays for the value received

services, and pays for the value received by choosing a SET Transaction. This individual corresponds with the CardHolder in SET.

Kawatsura

Informational

[Page 5]

Merchant	An organization that provides goods and/or services for purchase, accepts payment methods, delivers invoices and triggers payment processes.
Payment Handler	An organization that processes negotiations on payments including SET payment transactions.
Delivery Handler	An Organization that ships digital or physical goods to the Consumer.
Customer Care Provider	The same as in [RFC 2801].
Merchant Care Provider	The same as in [RFC 2801].

SET Supplement for IOTP

3.3 Scope of Transaction Types

RFC 3538

The types of IOTP transactions that are supported in this document are as follows:

- o Brand Independent Baseline Purchase when SET is used for payment
- o Brand Dependent Baseline Purchase when SET is used for payment
- o Cash Advances (Brand Independent and Brand Dependent case)
- o Status Inquiry on SET payments
- 3.4 Types of transaction not in scope

The types of transactions that are NOT covered in this document are as follows:

- o Credit Reversal Process
- Customer Care Service with Consumer Related SET Certificate Registration
- Customer Care Service with Consumer Related SET Certificate Registration Inquiry

Kawatsura

Informational

[Page 6]

June 2003

### 4. Architecture of SET/IOTP

SET/IOTP Architecture is as follows: IOTP client (Consumer) <----> IOTP server (Merchant) Internet IOTP Payment | IOTP Payment | API | API v v IOTP/Payment Bridge IOTP/Payment Bridge Existing Payment APIs, e.g., SET, Mondex, etc. v v Existing Payment Software Existing Payment Software

Figure 2 SET/IOTP Architecture

IOTP Application Core (OAC): Software that processes IOTP messages. IOTP Payment Bridge (OPB): Interface between OAC and Existing Payment Software. SET Bridge is also an interface between OAC and SET Core.

Existing Payment Software (EPS): Existing Software that processes Payments. The SET Core is software that supports mechanisms in SET specification from Book1 to Book3. EPS does NOT necessarily have to implement the SET Initiation Processor, which is specified in SET EIG. SET Related Module Both SET related OPB and EPS.

5. Trading Types of SET/IOTP

This chapter describes the outline of SET/IOTP trading types.

5.1 Baseline Purchase

Three steps will take place in a Baseline Purchase in the following order:

(1) Offer Step

Consumer selects goods/services over the Internet, for instance on the web, and then chooses the payment method (SET is selected), the SET brand, the payment currency, and then confirms the invoice.

There are two Offer Process types, Brand Independent and Brand Dependent.

Kawatsura

Informational

[Page 7]

(1-a) Brand Independent Purchase

In a Brand Independent Purchase, the Merchant sends the TPO Block and Offer Response Block simultaneously after the consumer's purchase decision. The Brand Independent Purchase has the merit of eliminating one round of messages compared with the Brand Dependent Purchase because the contents of the Offer Response Block (for example, the description on the invoice) do not change based on the selected brand.

(1-b) Brand Dependent Purchase

Brand Dependent Purchase is used when the contents of the Offer Response Block are dependent on the selected Payment Brand. With this method, the currency selection and discounts based on payment method can be implemented.

(2) Payment Step

The Consumer confirms the order and then pays for the order with a SET Transaction. The SET Transaction messages will be encapsulated in IOTP Messages.

(3) Delivery Step

After completing the Payment, the Consumer receives the goods/services via either on-line or physical delivery.

5.2 Cash Advances

Cash Advances can be made via a Value Exchange Transaction in IOTP. A first Payment by SET and a second Payment by some other payment mechanism is supported in Baseline IOTP. The Cash Advance has two types - Brand Independent and Brand Dependent Cases.

5.3 Status Inquiry

A Consumer can send a SET Payment Inquiry in IOTP. The SET Message is encapsulated in an IOTP Message.

6. General Flow of SET/IOTP

This chapter illustrates the general SET/IOTP message flows.

Kawatsura

Informational

[Page 8]

6.1 Baseline Purchase

Baseline purchases consist of two types, Brand Independent Purchase and Brand Dependent Purchase. Each type is illustrated in the charts below.

6.1.1 Brand Independent Baseline Purchase

The general flow of a Brand Independent Purchase is as follows:

(1) Consumer Side (Before PayRequest Message)

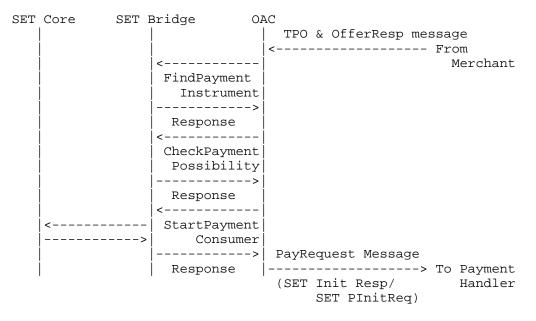


Figure 3 Consumer Side for Brand Independent (1)

Kawatsura

Informational

(2) Consumer Side (After PayRequest Message)

SET	Core SET I	Bridge OA		
			Pay Exch Message	Exem
	<		(SET PInitRes)	
	1	>	Pay Exch Message	
		Response	(SET PReq) Pay Exch Message	
	<			FI000 F.H.
	>	Process		
		Response[END]		
		CheckPayment Receipt		
		Response		
		ExpandPayment Receipt		
		Response		
		ChangeProcess		
		Response		

Figure 4 Consumer Side flow for Brand Independent (2)

Kawatsura

Informational

[Page 10]

```
(3) Merchant Side
```

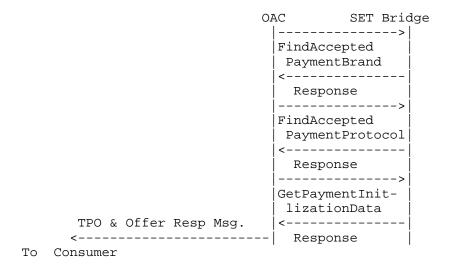


Figure 5 Merchant Side flow for Brand Independent

Informational

[Page 11]

(4) Payment Handler Side.

-	AC SET Brid	dge SET Core
PayRequest Message From>	 _ <b>_</b>	
Consumer (SET Init Res/	CtowtDormont	
SET PInitReq)	StartPayment	>   <
PayExch Message To <	<pre> &lt; Response</pre>	
Consumer (SET Init Req/	·	· ·
SET PInitRes) PayExch Mssage		i i
>		
From Consumer (SET PReq)	Continue	SET PReq
	Process	<
	<pre>&lt; Response</pre>	SET PRes
	>	
	Inquire   ProcessState	
	<	
	Response  >	
	ChangeProcess	
PayResponse Message	State  <	
<	Response	
To Consumer (SET PRes)		

To Consumer (SET PRes)

Figure 6 Payment Handler side flow for Brand Independent

Kawatsura

Informational

[Page 12]

## RFC 3538

## 6.1.2 Brand Dependent Baseline Purchase

The general flow of a Brand Dependent Purchase is as follows:

(1) Consumer Side (Before PayRequest Message)

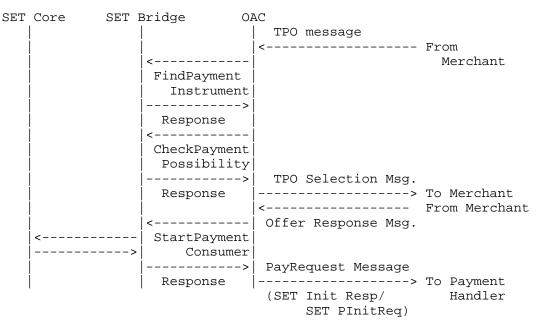


Figure 7 Consumer Side flow for Brand Dependent (1)

(2) Consumer Side (After PayRequest Message)

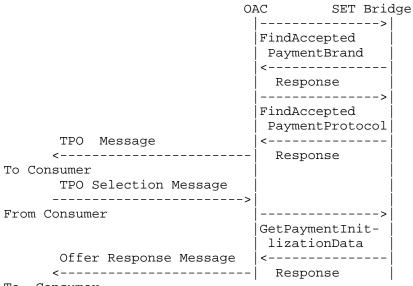
This flow is the same as Brand Independent.

Kawatsura

Informational

[Page 13]

(3) Merchant Side



To Consumer

Figure 8 Merchant Side flow for Brand Dependent (1)

(4) Payment Handler Side

This flow is the same as Brand Independent.

6.2 Cash Advances

IOTP Cash Advances processes can be made with a credit card using an IOTP Value Exchange Transaction. In Cash Advances a first Payment by a SET Transaction, and a second Payment by some other payment mechanism, is supported in Baseline IOTP. The general flow is omitted.

Kawatsura

Informational

[Page 14]

# 6.3 Status Inquiry

The general flow of a Status Inquiry is as follows:

(1) Consumer Side

SET	Core	SET 1	Bridge	OA	С		
	<   SET	> InqReq	   StartPaymer   Inquir   Response	ry	 ( SET	<pre>r Request &gt; InqReq) r Response</pre>	To P.H.
						InqRes)	From P.H.
	SET	Inq Res	<	İ			
	<		Continue	İ			
		>	Proces	ssİ			
	SET	InqReq	 [End]  ChangeProces   Stat  <	ss			
	<						

Figure 9 Consumer Side flow for Status Inquiry

(2) Payment Handler Side

OAC SET Bridge SET Core InquiryReq message From ----->| Consumer (SET InqReq) |---->| |InquirePayment|----->| Status SET InqReq |<----| SET InqRes InquiryResp message |<-----|</pre> To <----- Response Consumer (SET InqRes)

Figure 10 Payment Handler Side flow for Status Inquiry

Kawatsura

Informational

[Page 15]

7. IOTP Payment APIs

This section provides a summary of SET/IOTP interactions with API calls as in [IOTP Payment API].

The description of parameters hereafter are written as follows:

Parameter name : Mandatory (M) or Optional (O) : Description

For more details on the IOTP Payment APIs, see [IOTP Payment API]. "-" in the Description is the same as description in the [IOTP Payment API].

Notice: Status is the status of SET/IOTP. Though some Fields are specified "#IMPLIED" in [IOTP Payment API], if the fields must be used in SET/IOTP, this document specifies the status as Mandatory, (M).

#### 7.1 Brand Compilation Related API Calls

7.1.1 Find Accepted Payment Brand

Receive the payment scheme specific packaged data to generate Brand Component. In this version of SET/IOTP, This API must be called before Find Accepted Payment Protocol function.

Input Parameters

PayDirection	:	М	:	This must be set "Debit".
CurrCodeType	:	М	:	This should be set "ISO4217-A".
CurrCode	:	М	:	-
Amount	:	М	:	-
MerchantPayId	:	М	:	-
MerchantOrgId	:	М	:	-
WalletId	:	0	:	-
MerchantData	:	0	:	The details are not specified in this document.
				this document.
Output Parameters				
BrandItem	:	М	:	See NOTE below.

Informational

[Page 16]

NOTE: Parameters of BrandItem				
BrandId	: M : This is defined in the section 8.2.1.			
xml:lang	: M : -			
BrandName	: M : Brand Name, such as "MasterCard".			
BrandLogoNetLocn	: M : -			
BrandNarrative	: 0 : This is not specified in this document.			
BrandPackaged	: O : This is not used in the SET/IOTP.			
Content				

7.1.2 Find Accepted Payment Protocol

Receive the payment scheme specific packaged data to generate the PayProtocol Component.

Input Parameters	
PayDirection CurrCodeType	: M : This is defined in the section 8.2.1. : M : This must be set "Debit". : M : This should be set "ISO4217-A". : M : -
MerhcantPayId MercahntOrgId	: M : -
WalletId BrandPackaged Content	: 0 : $-$ : 0 : This is not used in the SET/IOTP.
MerchantData	: O : This is not specified in the SET/IOTP.
Output Parameters	
ProtocolItem BrandItem	: M : See NOTE below. : M : -
NOTE Parameters of	ProtocolItem
	<ul> <li>: M : This is set "SETv1.0".</li> <li>: M : This is set the Payment Protocol Specific ID corresponding to the BrandId as Input Parameter and ProtocolId as the Output Parameter. For the detail, see 8.2.2.</li> </ul>
xml:lang ProtocolName	<ul> <li>M: -</li> <li>M: This is not specified in this document but must be included the protocol name and its version at least.</li> </ul>

Kawatsura

Informational

[Page 17]

PayReqNetLocn	:	0	:	The Net Location indicating where a unsecured Payment Request Message should					
SecPayReqNetLocn	:	0	:	be sent if this protocol choice is used. The Net Location indicating where a secured Payment Request Message should be sent if this protocol choice is used.					
ProtocolAmount PackagedContent	:	0	:	This is not used in the SET/IOTP.					
PayProtocol	:	м	:	The XML Packaged Data, which includes					
PackagedContent				the information for the 1st SET Initiation Process. See for the details to section 8.3.1.					
Brand	:	М	:	In this document, BrandId, which is the same as Input Parameter, must be set ONLY. See NOTE below.					
1	:	М	:	See NOTE below.					
ProtocolBrand	:	Μ	:	Multiple Components are not arrowed in the current version of SET/IOTP.					
Note Parameters of				-					
CurrCodeType	:	М	:	This should be set "ISO4217-A".					
		М							
	:	М	:	-					
Note Parameters of	Note Parameters of Brand								
				-					
7.1.3 Get Payment Ini	ti	al:	iza	ation Data					
This API is used to	0	get	5	the packaged content in Payment Component.					
Input Parameters									
BrandId	:	М	:	See the details of section 8.2.1.					
MerchantPayId		М							
	:	М	:	This is set "Debit".					
				This is set "ISO5217-A".					
CurrCode	:	М	:	-					
Amount	:	М	:	-					
OkFrom	:	М	:	-					
OkTo		М							
ReceiverOrgId	:	Μ	:	Organization ID which is used to get TradingRolePackagedContents, which					

depend on the organizations for each.

MerchantOrgId : M : -

Kawatsura

Informational

[Page 18]

ProtocolId	:	м	:	This field must be set "SETv1.0".
WalletId		0		
PassPhrase		0		
ProtocolBrand		М		
BrandPackaged	:	0	:	This is not used in the current version
Content				of SET/IOTP.
ProtocolAmount	:	0	:	This is not used in the current version
PackagedContent				of SET/IOTP.
	1:	М	:	This field is copied from the
Content				PayProtocol Component.
OrderPackaged	:	М	:	Packaged Data regarding the Order data,
Content				which the Merchant's OAC sets.
BrandSelBrandInfo	:	0	:	This is not used in the current
PackagedContent				version of SET/IOTP.
BrandSelProtocol	:	0	:	This is not used in the
AmountInfoPackaged	1			current version of SET/IOTP.
Content				
BrandSelCurrency	:	0	:	This is not used in the
AmountInfo				current version of SET/IOTP.
PackagedContent				
Outrout Deverations				
Output Parameters				
OkFrom		М	•	_
OkTo		M		
OrderPackaged				Changed OrderPackagedContent if
Content				it rewrites the order information.
001100110				Otherwise, passed the same input
				data to OAC.
TradingRole :	(	) :	: 7	The receiver depended
PackagedContent				IradingRolePackagedContent. The Name
2				Attribute of the packaged contents
			ĩ	must include "Payment:" as the prefix,
				for example "Payment:SET-OD". Multiple
			5	IradingRoleData may be returned.

### 7.1.4 Inquire Authentication Challenge

This is not used in the current version of SET/IOTP.

## 7.1.5 Authenticate

This is not used in the current version of SET/IOTP.

7.1.6 Check Authentication Response

This is not used in the current version of SET/IOTP.

Kawatsura

Informational

[Page 19]

# 7.2 Brand Selection Related API Calls

7.2.1 Find Payment Instrument

This API is used to get the Payment Instruments that can be accepted by the Payment Handler on behalf of the Merchant.

Input Parameters				
BrandId	:	М	:	See the details of section 8.2.2.
ProtocolId				This must be set "SETv1.0".
PayDirection	:	М	:	This must be set "Debit".
				This should be set "ISO5217-A".
CurrCode	:	М	:	-
Amount	:	М	:	-
ConsumerPayId	:	М	:	-
WalletId		0		
ProtocolBrand				
BrandPackaged Content	:	0		This is not used in the current version of SET/IOTP.
ProtocolAmount	:	0	:	This is not used in the current
				version of SET/IOTP.
PayProtocolPackageo Content	:1	М	:	See details for section 8.3.1.
Output Parameters				
PavInstrument	:	М	:	Multiple PayInstrument Ids may
				be returned. See NOTE below.
NOTE Parameters of	P	ayl	Ens	strument
Td	• •	——- м	•	This must be unique each SET
14	•	141	•	Certificates which the Consumer can use.
xml:lang	:	М	:	
PayInstName		M		
<u>∠</u>				

Kawatsura

Informational

[Page 20]

### 7.2.2 Check Payment Possibility

If the SET Bridge receives this API Message, the SET Bridge returns three packaged content fields.

Input Parameters \_\_\_\_\_ : M : This is set the consumer selected BrandId BrandId. PayDirection: M : This is set the consumer<br/>PaymentInstrumentID.CurrCodeType: M : This is set "ISO4217-A".CurrCode: M : -Amount: -PaymentInstrumentId: M : This is set the consumer selected Amount. M : -Amount: M : -ProtocolId: M : This must be set "SETv1.0".WalletId: O : -Passphrase: O : -ConsumerPayId: M : -ProtocolBrand: M : This is set the consumer selected<br/>ProtocolBrand Component ProtocolBrand Component.BrandPackaged<br/>Content: 0 : This is not used in the current<br/>version of SET/IOTP.ProtocolAmount<br/>PackagedContent: 0 : This is not used in the current<br/>version of SET/IOTP.PayProtocol<br/>PackagedContent: M : This field is copied from the PayProtocol<br/>Component Output Parameter \_\_\_\_\_ BrandSelBrandInfo : 0 : This is not used in the current PackagedContent version of SET/IOTP. BrandSelProtocol : O : This is not used in the AmountInfoPackaged current version of SET/IOTP. Content BrandSelCurrency : 0 : This is not used in the AmountInfoPackaged current version of SET/IOTP. Content

Kawatsura

Informational

[Page 21]

### 7.3 Payment Transaction Related API Calls

7.3.1 Start Payment Consumer

In SET/IOTP, this API is used for the Consumer's SET Bridge to process the 1st SET Initiation and any subsequent SET messages.

Input Parameters \_\_\_\_\_ : M : ID for the consumer selected BrandId Brand. See the details of section 8.2.1. PaymentInstrumentId: M : ID for the consumer selected Instrument. CurrCodeType : M : The consumer selected CurrCodeType. CurrCode : M : The consumer selected CurrCode. CurrCode Amount : M : The consumer selected Amount. PayDirection : M : Indicates the payment direction from the Consumer's prospective. Irom the Consumer's prospective.ProtocolId: M : The consumer selected ProtocolId.OkFrom: M : -OkTo: M : -OkTo...ConsumerPayId: M : -WollotID: O : -WalletID: 0 : -Passphrase: 0 : -CallBackFunction: 0 : This is not used in the SET/IOTP.CallBackLanguage: 0 : This is not used in the SET/IOTP. List ProtocolBrand : M : ID for the consumer selected Protocol dependent Brand information. BrandPackaged : 0 : This is not used in the current Content version of SET/IOTP. ContentVersion of SET/IOTP.ProtocolAmount: 0 : This is not used in the currentPackagedContentversion of SET/IOTP. PayProtocolPackaged : M : See section 8.2.2. Content Output Parameters \_\_\_\_\_ ContStatus : M : "Continue" must be set if there is in no problem PaySchemePackaged : M : See section 6.5.1. Content

Kawatsura

Informational

[Page 22]

### 7.3.2 Start Payment Payment Handler

This API is used to initiate a payment on the Payment Handler's side. The SET Related Module does a payment initialization. The SET Related Module processes SET Message received and returns the appropriate SET Message (e.g., 2nd SET Initiation or SET PinitRes message).

Input Parameters				
BrandId	:	Μ	:	ID for the consumer selected Brand. See the details of section 8.2.1.
ConsumerPayId	:	0	:	ID for the consumer generated payment transaction.
CurrCodeType	:	Μ	:	The consumer selected CurrCodeType. This should be set "ISO4217-A".
CurrCode	:	М	:	The consumer selected CurrCode.
Amount	:	М	:	The consumer selected Amount.
PayDirection	:	М	:	This is set "Debit".
ProtocolId	:	Μ	:	The consumer selected ProtocolId. This must be set "SETv1.0".
OkFrom:	:	М	:	-
OkTo	:	М	:	-
PaymentHandlerPayId	1:	М	:	-
MerchantOrgId	:	М	:	-
WalletID	:	0	:	-
Passphrase	:	0	:	-
CallBackFunction	:	0	:	This is not used in the SET/IOTP.
CallBackLanguage List	:	0	:	This is not used in the SET/IOTP.
BrandPackaged Content	:	0	:	This is not used in the current version of SET/IOTP.
ProtocolAmountP PackagedContent	:	0	:	This is not used in the current version of SET/IOTP.
PayProtocolPackaged Content	1:	Μ	:	-
ProtocolBrand	:	Μ	:	Information for the consumer selected Protocol dependent Brand.
BrandSelBrandInfo PackagedContent	:	0	:	This is not used in the current version of SET/IOTP.
BrandSelProtocol AmountInfo PackagedContent	:	0	:	This is not used in the current version of SET/IOTP.
BrandSelCurrency AmountInfo PackagedContent	:	0	:	This is not used in the current version of SET/IOTP.

Kawatsura

Informational

[Page 23]

TradingRolePackaged: 0 : Content	Copied from the TradingRoleData Component. The Name Attribute of the packaged contents must include "Payment:" as the prefix, for example "Payment:SET-OD".
PaySchemePackaged : M : Content	See section 6.5.2.
Output Parameters	

PaySchemePackaged : M : See section 6.5.2. Content ContStatus : M : "Continue" must be set if there is no problem.

## 7.3.3 Resume Payment Consumer

This API is used to restart a payment transaction when the transaction is suspended for some reason such as a time out. The last SET Message relevant to this suspended transaction is returned as the Response.

Input Parameters				
ConsumerPayId	:	М	:	-
WalletId	:	0	:	-
PassPhrase	:	0	:	-
CallBackFunction	:	0	:	This is not used in the current version of SET/IOTP.
CallBack LanguageList	:	0	:	This is not used in the current version of SET/IOTP.
Output Parameters				

ContStatus : M : -PaySchamePackaged : M : See section 8.7.

Kawatsura

Content

Informational

[Page 24]

7.3.4 Continue Process

This API is used to pass a SET related message, received from the counter party, to the SET Bridge, and accept the next SET message as a response.

(1) Consumer Side Payment Bridge

Input Parameters -----PayId: M : SeWalletId: O : -PassPhrase: O : -: M : Set ConsumerPayId PaySchemePackaged : M : See section 8.4.3. Content Output Parameters \_\_\_\_\_ ContStatus : M : Set "End" if SET PRes message is received in the PaySchemePackagedContent as the input parameter, otherwise set "Continue". PaySchemePackaged : O : If ContStatus is set "End", this is not used. See 8.4.3. Content (2) Payment Handler Side Payment Bridge Input Parameters \_\_\_\_\_ PayId: M : SeWalletId: O : -PassPhrase: O : -: M : Set PaymentHandlerPayId PaySchemePackaged : M : See section 8.4.4. Content Output Parameters -----ContStatus : M : Set "End" if SET PRes message is received in the PaySchemePackagedContent as the output parameter, otherwise set "Continue". PaySchemePackaged : M : See section 8.4.4. Content

Kawatsura

Informational

[Page 25]

## RFC 3538

7.3.5. Change Process State

This API is used by the OAC to change the Process State of the OPB. For instance, it is used to change the Payment Status after a SET Payment Transaction was completed. When an error or suspend happens, this API is also used.

(1) Consumer Side Payment Bridge

```
Input Parameters
------
PayId : M : Set ConsumerPayId
ProcessState : M : -
CompletionCode : M : -
ProcessType : M : -
WalletID : O : -
PassPhrase : O : -
Output Parameters
------
ProcessState : M : -
CompletionCode : M : -
PercentComplete : O : See section 8.13.
xml:lang : O : -
StatusDesc : O : This field is not specified in SET/IOTP.
```

7.4 General Inquiry API Calls

7.4.1 Payment Instrument Inquiry

This API is not used in the current version of SET/IOTP.

7.4.2 Inquire Pending Payment

This API is used to check whether the payment Bridge or its wallet is currently in use, or not.

```
Input Parameters
WalletID : O : -
Output Parameters
PayId : M : -
```

Kawatsura

Informational

[Page 26]

7.4.3 Remove Payment Log

This API is used both Consumer and Payment Handler.

Input Parameters

:	М	:	-	
:	0	:	-	
:	0	:	-	
	:	: 0	: 0 :	: M : - : O : - : O : -

There is no output parameters.

7.5 Payment Related Inquiry API Calls

7.5.1 Check Payment Receipt

This API is used to check a Payment Receipt. However since the current SET specification does not support Receipts, SET/IOTP sends its own visual information of a Receipt to the SET Bridge.

Input Parameters -----PayId: M : -WalletId: O : -PassPhrase: O : -PaySchemePackaged : M : See section 8.5.1. Content Output Parameters \_\_\_\_\_

There is no output Parameter.

7.5.2 Expand Payment Receipt

This expands an IOTP Payment Receipt Component packaged data into a form which may be used for display or printing purposes.

Input Parameters \_\_\_\_\_ PayId: M : -WalletId: O : -PassPhrase: O : -PackagedContent : M : See section 8.5.2.

Kawatsura

Informational

[Page 27]

Output Parameters				
BrandId	:	М	:	-
ProtocolBrandId	:	М	:	-
PayInstrumentId	:	М	:	-
PaySchemePayId	:	М	:	LID_M in the SET PRes message is set. (The format of this value must be same as SET Initiation.)
Amount	:	М	:	Amount * AuthRatio (or CapRatio if available). CapRatio should be the high priority than AuthRatio.
CurrCodeType	:	М	:	-
CurrCode	:	М	:	-
PayDirection	:	М	:	-
ProtocolId	:	М	:	-
ProtocolTransId	:	0	:	-
TimeStamp	:	М	:	This value should be used the
				Date field of MessageWrapper in the
				SET PRes message
xml:lang	:	0	:	This is not used in the SET/IOTP.
ConsumerDesc	:	0	:	This is not used in the SET/IOTP.
-				This is not used in the SET/IOTP.
StyleNetLocn	:	0	:	This is not used in the SET/IOTP.
PaymentProperty	:	0	:	This is not used in the SET/IOTP.

## 7.5.3 Inquire Process State

This API is used to check the payment status. For example, when the OAC receives a Continue Payment Response API, it uses this API if the ContStatus is set to "End". This API can be used at anytime.

(1) Consumer Payment Bridge

Input Parameters

PayId	:	М	:	Set	ConsumerPayId
WalletId	:	0	:	-	
PassPhrase	:	0	:	-	

Kawatsura

Informational

[Page 28]

Output Parameters \_\_\_\_\_ ProcessState : M : -PercentComplete : O : See 8.13 for the guideline of setting value.CompletionCode: 0 : See section 8.12.xml:lang: 0 : -StatusDesc: 0 : -PayReceiptNameRefs : 0 : This is not used in the SET/IOTP. PayReceiptPackConts: 0 : This is not used in the SET/IOTP. (2) Payment Handler Payment Bridge Input Parameters \_\_\_\_\_ PayId: M : Set PaymentHandlerPayIdWalletId: O : -PassPhrase: O : -Output Parameters \_\_\_\_\_ ProcessState : M : -PercentComplete : 0 : See section 8.13 for the guideline of setting value of setting value.CompletionCode: 0 : See section 8.12.xml:lang: 0 : -StatusDesc: 0 : -PayReceiptNameRefs : 0 : This is set "PRes". PayReceiptPackConts: O : This is not used in the SET/IOTP. 7.5.4 Start Payment Inquiry This API call returns the SET InqReq Message in order to process a SET Inquiry.

Input Parameters \_\_\_\_\_ ConsumerPayId: M : -WalletId: O : -Passphrase: O : -Output Parameters \_\_\_\_\_ PaySchemePackaged : M: Packaged Data to include SET Content IngReg message. See section 8.6.

Kawatsura

Informational

[Page 29]

### 7.5.5 Inquire Payment Status

The Payment Handler uses this API request for Consumer initiated inquiry processing. In SET/IOTP, the Payment Handler's SET Bridge receives a SET InqReq message in an InquirePaymentDetail API. The SET Core processes it, and creates a SET InqRes message. The response encapsulates the SET InqRes message.

```
Input Parameters
------
PaymentHandlerPayId: M : -
WalletID : O : -
PassPhrase : O : -
PaySchemePackaged : M : See section 8.6.
Content
Output Parameters
------
PaymentHandlerPayId: M : -
ProcessState : M : -
CompletionCode : O : -
xml:lang : O : -
StatusDesc : O : -
PaySchamePackaged : M : See section 8.6.
Content
```

8. SET dependent Process

This chapter describes the core concepts for the development of SET/IOTP.

8.1 Relationships between them for IOTP Purchase/Cash Advances

This document describes SET Initiation Messages based on the [SET EIG]. Merchant sends the 1st SET Initiation Message to the Consumer in order to activate a SET payment transaction. After this message, the other SET Initiation Messages (JPO, etc.) and the SET payment Transaction (SET PinitReq message, etc.) are exchanged between the Consumer and the Payment Handler.

Kawatsura

Informational

[Page 30]

+     	+ + +    <    1st SET InitMsg	Merchant
Consumer		+ 
	<>    Other SET Init/	P.H.
+	+ SET Message +	+

Figure 11 Relationship between IOTP Messages and SET Messages

When the Merchant sends any data (e.g., SET SaleDetail) except a SET Related messages (e.g., SET PinitRes message), it can send it by two different methods:

(a) The Merchant sends the data via the Consumer. (b) The Merchant sends the data out-of-band.

In case (a), the Merchant sends the data by encapsulating it into TradingRoleData.PackagedContent inside the Offer Response Block sent to Consumer. The data is copied to the Payment Request Block and sent to the Payment Handler. This case assumes that the format of the data is already agreed upon between the Merchant and the Payment Handler.

This document does not specify case (b).

- 8.2 Definition of Identifiers
- 8.2.1 Definition of BrandId

BrandId should be used registered identification for IANA. Now, the following BrandIds have registered:

Amex, Dankort, JCB, Maestro, MasterCard, MICOS, VISA, atCredits, EZpay, GeldKarte, Mondex, paybox

8.2.2 Definition of ProtocolBrandId

ProtocolBrandID is defined as follows:

<Premise> SET BrandID is defined as brand[:Product]. ([] is indicated as optional.) In SET, The brandID is a brand name, which corresponds to the brand of the payment card. Additionally the Product is a product name, which is defined as the type of product within the specific brand such as Gold Card.

Kawatsura

Informational

[Page 31]

Set IOTP ProtocolBrandId as follows:

brand:Product:PCN

In here,

- o The brand above is the same as the sub data of SET BrandID, as Brand Name (brand), defined in SET.
- o Product above is the same as the sub data of SET BrandID, as Product Name (Product), defined in SET.
- o PCN above is the Promotional Card Name, and is written in the SET Certificates.

Example:

Visa:Gold:WalMart

Since SET Brand ID has a colon between brand and Product, the two colons should be able to delimit Brand, Product, and PCN.

Product and PCN can omit if necessary. For the detail of these definitions are follows:

(1) The case of omitting Product

Definition: brand::PCN Example: VISA::UC\_VISA

(2) The case of omitting PCN

Definition: brand:Product Example: VISA:Gold

(3) The case of omitting Product, PCN

Definition: brand Example: VISA

Kawatsura

Informational

[Page 32]

```
Invalid Examples:
     VISA:Gold:
     VISA::
     VISA:
     ProtocolBrandId which there is no brand.
8.2.3 Definition of ProtocolId
  Protocolld defines as follows:
     ProtocolId := SETName + Version
     SETName := "SET"
     Version := "v" + version + "." + revision
  Where the version is number matching a major SET version, and the
  revision is the number matching a minor SET revision.
     Example:
     "SETv1.0", "SETv2.0"
  NOTE: In the current version of SET/IOTP, "SETv1.0" is fixed as
  ProtocolId.
```

8.2.4 Relationship between Ids

ProtocolBrandId must be unique and depends on BrandId and ProtocolId. The followings are map among BrandId and ProtocolId, which have registered in IANA, and ProtocolBrandId.

BrandId	ProtocolId	ProtocolBrandId		
Amex	SETv1.0	Amex		
Dankort	SETv1.0	Dankort		
JCB	SETv1.0	JCB		
MasterCard	SETv1.0	MasterCard		
Nicos	SETv1.0	Amex		
VISA	SETv1.0	VISA		

Regarding to the BrandIds except above, the BrandId registrant (e.g., credit card company) MUST register it in order to be able to map one to one between ProtocolBrandId and the pair of BrandId and ProtocolId.

Kawatsura

Informational

[Page 33]

### 8.3 Process prior to Payment

- 8.3.1 FindAcceptedPaymentProtocol Function
  - (1) Parameter of PayProtocolPackagedContent

: 0 : This is not used in SET/IOTP. Name Content : M : This should be set "PCDATA". Transform : M : This is set "BASE64". ContentData : M : SET specific protocol data. Includes data that is used to create the 1st SET Initiation Message that is not contained in other IOTP elements.

(2) Parameter in the ContentData

Parameters of ContentData are described below. The Field Values follow the [SET EIG].

Field Required -----MIME-Version Optional Content-Transfer-Encoding Mandatory SET-Initiation-Type Mandatory SET-LID-M Optional SET-LID-MOptionalSET-InstallTotalTranceOptionalSET-RecurringOptionalSET-Ext-OIDOptionalSET-Ext-DataOptionalSET-Ext-MandatoryOptionalSET-Echo-In-ResponseOptionalSET-Echo-In-RequestOptional

For Example:

MIME-Version: 1.0 Content-Transfer-Encoding: Binary SET-Initiation-Type: Payment-Initiation SET-Recurring: 31 19960223 SET-Service-URL: http://www.custcare.com/index.html SET-LID-M: 515A533033363632594B

Note: The contents in ProtoclPackagedContent must be US-ASCII and encoded by BASE64.

Kawatsura

Informational

[Page 34]

#### 8.3.2 FindPaymentInstrument Function

(1) Information of PayInstrument

Returns a list of Payment Instrument IDs related to the BrandId and ProtocolBrandId. In this document, BrandId and ProtocolId are defined in section 8.2.

In this document, Brand has two recognized meanings in SET/IOTP, as follows:

- Brand as Primary Brand: The Primary Brand is the Brand which is defined as brand in SET, such as VISA, MasterCard, Nicos.
- Brand as Dual Brand or Promotional Brand: The Dual Brand is the payment instrument which has two Brand, such as UC-VISA (UC Card and VISA Card) This style is popular in Japan.

A Promotional Brand means that, if the Consumer pays with that Brand, then the Consumer will receive some additional benefit such as discount or frequent flyer point.

1. ProtocolBrandId as a Primary Brand

Example:

"MasterCard", "MasterCard::UC", "MasterCard:Gold:" and "MasterCard::WalMart" are all MasterCard Brands.

2. ProtocolBrandId as a Dual Brand or a Promotional Brand

Example:

"MasterCard::UC" is Dual Brand of "MasterCard" and "UC". "SET:MasterCard::WalMart" is Promotional Brand of MasterCard-WallMart.

The SET Bridge receives the ProtocolBrandId from the OAC in the FindPaymentInstrument Function,

Kawatsura

Informational

[Page 35]

(1) If the accepted ProtocolBrandId is XXX:YYY

The SET Related Module searches for ProtocolBrandIds with the string "XXX:YYY:\*" (\* is wild card), the corresponding PaymentInstrumentIds of all ProtocolBrandIds with the matching Primary Brand (regardless of also being a Dual Brand or Promotional Brand) will be returned to the OAC, for the Consumer to select from.

(2) If the accepted ProtocolBrandId is XXX:YYY:ZZZ

The SET Related Module searches for ProtocolBrandIDs with the string "XXX:YYY:ZZZ", only the corresponding PaymentInstrumentIds of the ProtocolBrandIds that match the Dual Brand or Promotional Brand will be returned to OAC, for the Consumer to select from.

Example:

Assume ProtocolBrandIds are correspond to PaymentInstrumentIds in the SET Bridge as follows,

ProtocolBrandIdPaymentInstrumentIdMasterCard1MasterCard::UC2MasterCard::WallMart3VISA::UC4

If the SET Bridge receives a ProtocolBrandId as "MasterCard" in the FindPaymentInstrument Function, the SET Bridge will return "1","2", and "3". However, if the SET Bridge receives a ProtocolBrandId as "MasterCard::UC" to OAC, SET Bridge will returns only "2".

#### 8.3.3 GetPaymentInitializationData Function

(1) Create TradingRolePackagedContent

If necessary, The SET Related Module generates TradingRolePackagedContent corresponded to the received ReceiverOrgID. The ContentData of TradingRolePackagedContent is the information which the Payment Handler needs to process the SET Transaction (for example, the SET SaleDetail. and the SET OD). The ContentData, Content, and the Transform must be agreed upon between the Merchant and the Payment Handler beforehand.

Kawatsura

Informational

[Page 36]

The Name Attribute of the packaged contents must include "Payment:" as the prefix, for example "Payment:SET-OD". If there is no PackagedContent corresponding to ReceiverOrgID, such that the SET Related Module does not need to create the PackagedContent, the TradingRolePackagedContent is not created.

Parameters in TradingRolePackagedContent

Name	:	0	:	This is not specified in the current SET/IOTP.
Content	:	М	:	Should be identical between the Payment
				Handler and the Merchant.
Transform	:	М	:	Should be identical between the Payment
				Handler and the Merchant.
ContentData	:	М	:	Element Data for the Payment Handler to
				process the SET Transaction. Should be
				identical between the Payment Handler and
				the Merchant.

8.4 Process of Payment

8.4.1 StartPaymentConsumer Function

(1) Process of the 1st SET Initiation Message

Since there are similar items between the SET Initiation Message Fields and IOTP Elements, IOTP elements can be used for the corresponding SET Initiation Fields. Other SET Initiation Fields, except URL information (for detail, see below), is encapsulated in the PayProtocolPackagedContent.

This document does not specify how the SET Related Module implements the 1st SET Initiation Process.

The following table shows the list of SET Initiation Fields that corresponds to IOTP Elements.

SET Initiation Field	IOTP Element (in TPO.Brandlist)
SET-Version SET-Brand SET-Amount	Consumer selected ProtocolId Consumer selected ProtocolBrandId Consumer selected Amount Data in CurrencyAmount.
SET Initiation Field	IOTP Element (in OfferResp)
Order Description	The hash data of ContentData of PackagedContent of Order Component.

Kawatsura

Informational

[Page 37]

(b) SET-Version:

SET-Version can be corresponded to Protocolld. The version number appears after the "v" for the SET-Version.

~~~<- SET-Version

Figure 12 ProtocolId vs SET-Version

(c) SET-Brand:

SET-Brand can be corresponded to ProtocolBrandId.

(d) SET-PurchAmt: It is necessary to adjust the format of the Amount between IOTP and SET, since IOTP and SET use different syntax.

Assumption:

- o In SET/IOTP, The "ISO4217-A" (the currency code which is represented by three alphabet, such as "USD") is mandatory.
- o Consumer Side SET Related Module should have a mapping table between "ISO4217-A" and "ISO4217-N" (the currency code which is represented by three digit, such as "840").
- (d) -1 Content of the SET-PurchAmt

The content of the SET-PurchAmt is as follows:

SET PurchAmt: currency amount amtExp10

For a description see [SET] Book 2, page 299. For example, \$129.50 is represented by "840 12950 -2". In this case, the corresponding values for the "currency", "amount" and "amtExpl0" are "840", "12950" and "-2" respectively.

(d) -2 Content of IOTP Amount Elements

The content of the three IOTP amount elements consist of the following: Amount, CurrCodeType and CurrCode. For a description of each, see [RFC 2801]. For example, \$129.50 is represented by the following:

CurrCodeType="ISO4217-A" CurrCode="USD"

Kawatsura

Informational

[Page 38]

Amount="129.50"

(d) -3 Example of how-to-translate

The one-to-one mapping between the IOTP format and the SET format is very simple. This example of sequence below uses the example of IOTP amount Element above.

- 1) Translate from IOTP CurrCode (ISO4217-A) to SET currency (ISO-4217-N). For example, if CurrCode="USD", then the value of currency is "840".
- 2) Calculate how many decimal places are represented in the Amount. For example, if Amount="129.50", there are "2" decimal places.
- 3) [The number of decimal places] \*( -1) corresponds to the SET amtExpl0. In the above case, SET amtExpl0 = 2 \* (-1) = -2.
- 4) 10^[The number of the Amount's decimal places] \* Amount corresponds to the SET amount. In the above example, SET amount =  $10^2 * 129.50 = 12950.$
- 5) Concatenate three integers and use white spaces as a delimiter.

Finally, in the above case, the SET PurchAmt is represented as "840 12950 -2".

(e) SET OD (Order Description) vs. IOTP Order Information

In the IOTP, the OAC handles the Order Information, such as display use, as SET uses the Order Information. Payment Handler does not know the actual Order Information because the Merchant and Payment Handler may exist in the separate domains. However, Payment Handler needs to get the SET OD from Merchant via the Consumer or directly because Payment Handler needs the SET OD to create 2nd SET Initiation message and after. In this situation, the Merchant should not pass the actual order information to the Payment Handler because the order information may be considered private data. Therefore, SET/IOTP defines SET OD as the hash of IOTP Order Information. The hash algorithm must be SHA1.

But the Order Component may be included two or more Packaged Content (see [RFC 2801]). Therefore SET/IOTP specifies to create hash as follows:

(e) -1. If the Name attribute does not have the Name attribute, such that the Order Component have only one Packaged Content, hash the Contents Data using SHA1 simply and be encoded by BASE64.

Kawatsura

Informational

[Page 39]

(e) -2. Otherwise, such that there exists the Name attribute, sort the Packaged Contents in the UTF-16 character code order of Name attribute and hash the Content Data using SHA1 and concatenate them in proper sequence, then hash it using SHA1 again and be encoded by BASE64.

NOTE: To avoid different character encodings between applications, in this document, SET OD MUST be constructed from the ContentData in OrderPackagedContent as follows:

(1) Convert it to network byte ordered Unicode encoding data.
 (2) Hash (1) using SHA1
 (3) Convert (2) to BASE64 US-ASCII data

Therefore, "Content-Type", "charset" MUST be "text/plain", "us-ascii" respectively when SET Initiation message is constructed.

(f) SET-\*\*\*-URL vs. IOTP Net Location

In IOTP, the OAC handles location data therefore the OAC does not need to pass net location data on to the OPB. However, some vender implemented consumer SET/IOTP wallets may need the URL information to process the SET Initiation. Thus, if necessary, the Consumer's SET Related Module must set appropriate URL data to SET-\*\*\*-URL.

(2) Create the next SET related message

Generate SET related message (SET PInitReq or SET Initiation Response) at the SET Related Module, to be sent to the Payment Handler.

(3) Error check of the next SET related message.

If SET related message which is created in (2) is SET Initiation Response and includes any error in it, SET Related Module creates an ErrorResponse message with ErrorCode to "EncapProtErr" and the Severity to "HardError" and sent it to the OAC.

Kawatsura

Informational

[Page 40]

(4) Create PaySchemePackagedContent

The followings are the parameter of PaySchemePackagedContent in StartPaymentConsumerResponse.

ContentData : M : SET Related Message which is encoded by BASE64. (e.g., SET PinitRes message or SET Initiation Response Message) Name : O : This is not used in the current SET/IOTP. Content : M : This field should be set to "PCDATA". Transform : M : This must be set "BASE64".

(5) Store of the Payment Information

SET Bridge should store the following in the DataBase:

- o ConsumerPayId
- o PaySchemePackagedContent
- o ContStatus
- o ContentSoftwareId (corresponding to the PaySchemePackagedContent)
- o ProcessState

8.4.2 StartPaymentPaymentHandler Function

(1) Process for TradingRoleData

SET Bridge must processes appropriately, for example pass it to the SET Core, if there exists the TradingRolePackagedContent as the input Parameter.

(2) SET Specific Process

The SET Related Module processes the SET Initiation Response or the SET Transaction (SET PInitReq). In addition, the SET Related Module generates a message (the next SET Initiation Message or SET PInitRes) corresponding to the results of the processed message. This message will be sent to the Consumer.

(3) Error check of the next SET related message.

If SET related message which is created in (2) includes any error, SET Related Module create an ErrorResponse message with ErrorCode to "EncapProtErr" and the Severity to "HardError" and sent it to the OAC.

Kawatsura

Informational

[Page 41]

(4) Generate PaySchemePackagedContent

PaySchemePackagedContent which Encapsulate the SET Initiation Message or SET PInitRes into ContentData and generate the PaySchemePackagedContent. The Parameters of PaySchemePackagedContent as Output is as follows:

ContentData : M : SET Related Message which is encoded by BASE64 (e.g., SET PinitRes message or SET Initiation Response Message). Name : O : This is not used in the current SET/IOTP. Content : M : This field should be set to "PCDATA". Transform : M : This must be set "BASE64"

8.4.3 ContinueProcess Function (Consumer Side)

(1) SET Specific Process

The Parameters of PaySchemePackagedContent as Input is as follows:

ContentData : M : SET Related Message which is encoded by BASE64 (e.g., SET PinitRes message, SET PRes message or SET Initiation Response Message). Name : O : This is not used in the current SET/IOTP. Content : M : This field should be set to "PCDATA". Transform : M : This must be set "BASE64"

SET Related Module processes the SET Related Message in the PaySchemePackagedContent, then SET Related Message corresponding to the processed message is created if necessary.

(2) SET Related Message Error Check

If SET related message which is created in (2) includes any error, SET Related Module create an ErrorResponse message with ErrorCode to "EncapProtErr" and the Severity to "HardError" and sent it to the OAC.

(3) Create PaySchemePackagedContent

The followings are the parameter of PaySchemePackagedContent in ContinueProcessResponse.

ContentData : M : SET Related Message which is encoded by BASE64 (e.g., SET PinitReq message, SET PReq message or SET Initiation Response Message).

Kawatsura

Informational

[Page 42]

Name: 0 : This is not used in the current SET/IOTP.Content: M : This field should be set to "PCDATA".Transform: M : This must be set "BASE64".

If the ContentData which has received from Payment Handler is SET PRes message, this data is not created.

8.4.4 ContinueProcess Function (Payment Handler Side)

(1) Brand Integrity Check between IOTP Elements and SET Elements

Since the Consumer sets the Amount and Brand in the SET Message, based on the IOTP message, it might be altered when the IOTP message is copied to the SET message. Thus, the Payment Handler needs to check the Elements in IOTP components (Payment, etc.) and the Elements in the SET message to make sure they are consistent. The IOTP Brand specified by the Merchant should correspond to the Brand used in the SET payment.

The Brand Integrity check sequence is as follows:

(a) After receiving the SET PReq message, check the Consumer selected Brand information (e.g., ProtocolBrandId) in the IOTP Payment Request against information in the SET certificate in the SET PReq message.

(b) If they do not match, return a SET Bridge Level Error (Severity="HardError", ErrorCode="AttNotValid" and Names="BrandId").

Additionally, the SET PReq message signature must be verified with the SET CardHolder's certificate. (This is done during a normal SET Transaction.)

NOTE: This integrity check is necessary evenif There is no Promotional Card Name in the ProtocolBrandId because SET may have selected the MasterCard even though IOTP has selected the VISA.

(2) SET Related Process

Encapsulate the SET related Message (SET Initiation Message or SET Transaction Message) in to Content Data of PaySchemePackagedContent and send it to the Sender.

Kawatsura

Informational

[Page 43]

RFC 3538

The followings are the parameters of PaySchemePackagedContent as output.

ContentData : M : SET Related Message which is encoded by BASE64 (e.g., SET PinitReq message, SET PReq message or SET Initiation Response Message). Name : O : This is not used in the current SET/IOTP. Content : M : This field should be set to "PCDATA". Transform : M : This must be set "BASE64".

(3) SET Related Message Error Check

If SET related message which is created in (2) includes any error, SET Related Module create an ErrorResponse message with ErrorCode to "EncapProtErr" and the Severity to "HardError" and sent it to the OAC.

If SET related message which is created in (2) is SET PRes message, and its message includes except:

(a) CompletionCode in SET PRes message is "authorizationPerformed" and AuthCode is "Approved" or (b) CompletionCode in SET PRes message is "capurePerformed" and CapCode "Success",

SET Related Module create ErrorResponse message with ErrorCode to "BusinessError"and the Severity to "HardError" and sent it to the OAC.

(4) Create PaySchemePackagedContent

The followings are the parameter of PaySchemePackagedContent in ContinueProcessResponse.

| ContentData | : | М | : | SET Related Message which is encoded by |  |  |
|-------------|---|---|---|-----------------------------------------|--|--|
|             |   |   |   | BASE64 (e.g., SET PinitRes message,     |  |  |
|             |   |   |   | SET PRes message or next SET Initiation |  |  |
|             |   |   |   | Message).                               |  |  |
| Name        | : | 0 | : | "PRes" only if ContentData includes     |  |  |
|             |   |   |   | SET PRes message, otherwise this is     |  |  |
|             |   |   |   | not used in the current SET/IOTP.       |  |  |
| Content     | : | М | : | This field should be set to "PCDATA".   |  |  |
| Transform   | : | М | : | This must be set "BASE64".              |  |  |

If ContentData includes the SET PRes message, ContStatus MUST be "End".

Kawatsura

Informational

[Page 44]

8.4.5 InquireProcessState Function

(1) Setting ProcessState

Values for the ProcessState are described in section 8.9.2.

(2) Setting CompletionCode

Set to "Unspecified" when a SET Business Failure has occurred, and set StatusDesc to the value corresponding to AuthCode or CapCode.

(3) Setting StatusDesc

The values for PayStatusDesc are not specified in the SET/IOTP.

(4) Create PayReceiptNameRefs

Set to "PRes" in the PayReceiptNameRefs

8.5 Payment Receipt

8.5.1 CheckPayReceipt Function

SET Related Module does not check the Payment Receipt Information especially, sends the general response message as long as valid request message.

The Parameters of PayReceiptPackagedContent are followings:

| Name        | : | 0 | : | This MUST be set "PRes"                      |
|-------------|---|---|---|----------------------------------------------|
| Content     | : | М | : | This field should be set to "PCDATA".        |
| Transform   | : | М | : | This must be set "BASE64".                   |
| ContentData | : | М | : | SET PRes message which is encoded by BASE64. |

### 8.5.2 ExpandPayReceipt Function

(1) PayReceiptPackagedContents

The Parameters of PayReceiptPackagedContent are as follows:

: O : This MUST be set "PRes" Name : M : This field should be set to "PCDATA". Content Transform : M : This must be set "BASE64". ContentData : M : SET PRes message which is encoded by BASE64.

Informational

[Page 45]

(2) Get the current status information

SET Related Module gets out the following element from Data Base using ConsumerPayId, PaymentHandlerPayId as keys.

- o BrandId
- o ProtocolBrandId
- o PayInstrumentId
- o Amount
- o CurrCodeType
- o CurrCode
- o PayDirection
- (3) Get the SET Data

SET Related Module gets the following data from SET PRes message which take as the Request Message.

(a) Date Field in the MessageWrapper Date field between SET and IOTP is slightly different. The different things are as follows:

o There is no TimeZone in the Date field of SET.

o Second and Milli-second can be omitted in the Date field of SET

Therefore, SET Related Module needs to compensate the Date information when TimeStamp field is set.

(b) AuthRatio in SET PRes message. (CapRatio is high priority than AuthRatio if available.)

(c) LID\_M in SET PRes message. (The style of this value is the same as it of SET Initiation message.)

8.6 Status Inquiry

In SET/IOTP, SET Inquiry Initiation is not supported (i.e., omitted). SET Inquiry Messages are embedded in the PaySchemeData element in IOTP Inquiry Messages.

The Parameters of PaySchemePackagedContent in StartPaymentInguiryResponse are follows:

Name : O : This is not used in the SET/IOTP.
Content : M : This field should be set to "PCDATA".
Transform : M : This must be set "BASE64".
ContentData : M : SET IngReq message which is encoded by BASE64.

Kawatsura

Informational

[Page 46]

June 2003

The Parameters of PaySchemePackagedContent in InqurePaymentStatus are follows: Name : O : This is not used in the SET/IOTP. Content : M : This field should be set to "PCDATA". Transform : M : This must be set "BASE64". ContentData : M : SET InqReq message which is encoded by BASE64. The Parameters of PaySchemePackagedContent in InquirePaymentStatusResponse are follows: Name : O : This is not used in the SET/IOTP. Content : M : This field should be set to "PCDATA". Transform : M : This must be set "BASE64". ContentData : M : SET IngRes message which is encoded by BASE64. The Parameter of PaySchemePackagedContent in ContinueProcess are follows: Name : O : This is not used in the SET/IOTP. Content : M : This field should be set to "PCDATA". Transform : M : This must be set "BASE64". ContentData : M : SET IngRes message which is encoded by BASE64. 8.7 Resume Process The Parameter of PaySchemePackagedContent in RequmePaymentConsumerResponse are as follows: : O : This is not used in the SET/IOTP. Name Content : M : This field should be set to "PCDATA". Transform : M : This must be set "BASE64". ContentData : M : SET Related Message which is encoded by BASE64 (e.g., SET PinitRes message or SET Initiation Response Message). 8.8 SET Scheme Specific Authentication on IOTP IOTP authentication, which uses the SET Scheme, is not used in

Kawatsura

SET/IOTP.

Informational

[Page 47]

# 8.9 SET Bridge ProcessState

8.9.1 SET Bridge ProcessState of Consumer

| No Status> InProgress    | : When StartPaymentConsumer Function is called                                                                                                                                                                                                                                                                                                         |
|--------------------------|--------------------------------------------------------------------------------------------------------------------------------------------------------------------------------------------------------------------------------------------------------------------------------------------------------------------------------------------------------|
| InProgress> InProgress   | <ul> <li>When ContinueProcess Function<br/>is called</li> <li>When ChangeProcessState Function<br/>(ProcessState="Failed") is called</li> </ul>                                                                                                                                                                                                        |
| InProgress> ProcessError | <ul> <li>When ChangeProcessState Function<br/>(ProcessState="ProcessError") is<br/>called</li> <li>The Technical Error (Hard Error)<br/>is occurred in SET Bridge</li> </ul>                                                                                                                                                                           |
| InProgress> CompletedOK  | : When ChangeProcessState Function<br>(ProcessState="CompletedOK") is<br>called                                                                                                                                                                                                                                                                        |
| InProgress> Failed       | <ul> <li>When ChangeProcessState Function<br/>(ProcessState="failed") is called</li> <li>The Business Error is occurred<br/>in SET Bridge</li> </ul>                                                                                                                                                                                                   |
| InProgress> Suspended    | <ul> <li>When ChangeProcessState Function<br/>(ProcessState="Suspended") is<br/>called</li> <li>ErrorCode="ResumeRequired" is<br/>is occurred.</li> </ul>                                                                                                                                                                                              |
| Suspend> InProgress      | : ResumePaymentConsumer Function is called                                                                                                                                                                                                                                                                                                             |
| Suspend> ProcessError    | <ul> <li>When ChangeProcessState Function<br/>(ProcessState="ProcessError") is<br/>called (the Technical Error is<br/>occurred prior to ResumePayment-<br/>Consumer Function call)</li> <li>The Technical Error (Hard Error)<br/>is occurred in SET Bridge (the<br/>Technical Error is occurred while<br/>ResumePaymentConsumer is calling)</li> </ul> |

Kawatsura

Informational

[Page 48]

8.9.2 SET Bridge ProcessState of Payment Handler No Status ----> InProgress : When StartPaymentPaymentHandler is called InProgress ---> InProgress : When ContinueProcess Function is called : When ChangeProcessState Function (ProcessState="Failed") is called InProgress ---> ProcessError : When ChangeProcessState Function (ProcessState="ProcessError") is called : The Technical Error (Hard Error) is occurred in SET Bridge : SET Error Message is occurred InProgress ---> CompletedOK : When SET Transaction is completed. InProgress ---> Failed : When ChangeProcessState Function (ProcessState="failed") is called : The Business Error is occurred in SET Bridge CompletedOK ---> Failed : When ChangeProcessState Function or CancelPayment Function (ProcessState="Failed") is called and the payment is cancelled.

8.10 Relationship between Pay Step and Deliv Step on SET/IOTP

SET/IOTP recommends the following regarding Delivery:

Physical Goods

For physical goods, the IOTP Delivery Exchanges should be omitted. That is, set DelivExch=False and DelivAndPayResp=False in the Delivery Component. This is to avoid the situation where the IOTP Delivery Handler must check with the IOTP Payment Handler on the status of a credit authorization. When a Delivery Inquiry transaction might occur, the DelivReqNetLocn attribute in the DeliveryData Element must have been specified at the time of the original Offer Response Message. If you want to use the Delivery Exchange, you need to process the inquiry of the credit authorization out of IOTP between IOTP Payment Handler and Delivery Handler.

Kawatsura

Informational

[Page 49]

Digital Goods \_\_\_\_\_ For digital goods sold through SET/IOTP, authorization should be processed on a real-time basis.

8.11 Completion Code

In SET/IOTP, the CompletionCode, which is a Business Error Code, is set as follows:

| Value            | Description                            |
|------------------|----------------------------------------|
| BrandNotSupp     | This value is not used.                |
| CurrNotSupp      | This value is not used.                |
| AuthError        | The IOTP Authentication has            |
|                  | failed for any reason.                 |
| InsuffFunds      | This value is not used.                |
| InstBrandInvalid | This value is not used.                |
| PaymentDecl      | A SET business failure has occurred.   |
| InstNotValid     | This value is not used.                |
| BadInstrument    | This value is not used.                |
| Unspecified      | Unspecified error. There is some known |
| -                | problem or error, which does not fall  |
|                  | into one of the other CompletionCodes. |

## 8.12 PercentComplete

This document recommends to set the PercentComplete as follows:

| SET Related<br>Message | Setting for<br>Consumer                                              | Setting for<br>Paymnet Handler                                         | Value of<br>PercentComplete |
|------------------------|----------------------------------------------------------------------|------------------------------------------------------------------------|-----------------------------|
| SET Initia-<br>tion    | After 1st SET<br>Initiation<br>Response has<br>Cteated<br>(See Note) | After 1st SET<br>Initiation<br>Response has<br>Processed<br>(See Note) | 20                          |
| SET PinitReq           | After Created                                                        | After Processed                                                        | 40                          |
| SET PinitRes           | After Processed                                                      | After Created                                                          | 60                          |
| SET PReq               | After Created                                                        | After Processed                                                        | 80                          |
| SET PRes               | After Processed                                                      | After Created                                                          | 100                         |
|                        |                                                                      |                                                                        |                             |

Kawatsura

Informational

[Page 50]

RFC 3538

Note: According to the SET Initiation, PercentComplete should be set "20" at the timing of 1st SET Initiation Response is created/processed because number of its message is variable.

8.13 Severity

In the current version of SET/IOTP, if a technical error occurs in the SET Bridge, the Severity has to be always set to "HardError".

9. Error Handling

This chapter describes types of handling Errors.

9.1 Types of Errors

SET/IOTP defines the following error types:

(1) IOTP Level Error

This is defined as an error which is NOT specified in [SET EIG] nor [SET]. IOTP Level Errors are divided into two types according to the following:

OAC Level Error: Error in the OAC. This error is defined in the [IOTP].

SET Related Module Level Error: Error generated in by process on the SET Related Module, not specified in [SET EIG] nor [SET]. For example, when checking the consistency between SET and IOTP elements on SET Related Module, an error might be returned to OAC.

(2) SET Level Error

This is defined as an error which is specified in [SET EIG] or [SET]. SET Level Errors have been divided into two types of error according to following:

SET Technical Level Error: Error in the SET Related Module. This error is defined in [SET] or [SET EIG]. SET Technical Level Errors are further subdivided into two types of errors:

(a) SET Initiation Error Error while the SET Initiation Process is in progress.

(b) SET Transaction Error Error when the SET Transaction (SET PInitReq message, SET PReq message, etc.) is in progress.

Kawatsura

Informational

[Page 51]

SET Business Level Error: Error when a business error (e.g., an authorization failure) occurs while the SET Transaction is being processed. In SET, Business Level Errors will be returned in the SET PRes message. SET does not use a SET Error Message for this type of error. However, it is necessary to present the OAC with what kind of SET Business Error has occurred.

In this below, the details of each errors above are described.

9.2 IOTP Level Error (OAC Error)

When OAC Level Errors have occurred, if necessary, the sender and receiver must issue ChangeProcessState API and change the status. For the detail of these errors, see [IOTP].

9.3 IOTP Level Error (SET Bridge Error)

This is the error generated in a process on the SET Related Module, not specified in [SET EIG] nor [SET]. For example, when checking the inconsistency between SET and IOTP elements on SET Related Module, it might cause an error. This error should be notified to OAC.

In this case, as a response message, Payment Scheme Data is not returned. An appropriate information must be set to Status Response.

- 9.4 SET Level Error (SET Technical Error)
- 9.4.1 SET Initiation Error

There are two SET Initiation errors as follows:

- o Error generated in SET Initiation Message
- o Error generated in SET Initiation Response Message.
- (1) SET Initiation Message Error

[SET EIG] describes the error handling when a problem rises in SET Initiation Message. So the Consumer will do the same error handling in 9.4.2.

When SET Initiation Error rises in 1st Initiation Message, an error message will be returned to the Merchant. If an error occurs after 2nd Initiation Message, an error message will be returned to the Payment Handler. SET Initiation Response will be generated having SET-Error-Field in Response Message Header and will be returned ErrorCode as "PayEncapError" and Severity as "HardError".

Kawatsura

Informational

[Page 52]

RFC 3538

(a) SET Initiation Response Error

In SET EIG, there is no description about the handling on the problems in SET Initiation Response. However, it is necessary to define some handling for the problems in SET/IOTP

(b) Process of Payment Handler

When a problem rises in SET Initiation Response, SET Related Module generates ErrorResponse, which is included the "EnCapProtoErr" as ErrorCode and the "HardError" as Severity. But PaySchemePackagedContent is not included in this API.

(2) Process of Consumer

ChangeProcessState API must be issued, and ProcessState must be modified.

9.4.2 SET Transaction Error

(1) Process of Sender

When a SET Transaction Error rises, SET Core creates SET Error Message. Then the SET Related Module creates ErrorResponse Message which includes "HardError" as Severity, "EnCapProtoErr" as ErrorCode and PaySchemePackagedContent. The SET Bridge passes the ErrorResponse Message to OAC. OAC will generate an Error Block which includes PaySchemePackagedContent and sends it to the Receiver side.

(2) Process of Receiver

With ContinueProcess API, receiver's OAC sends the message including the PaySchemeData to SET Bridge. SET Bridge passes the SET Error Message to SET Core for this process. After that, SET Bridge sends "End" status with ContinueProcessResponse API.

9.5 SET Level Error (SET Business Error)

(1) Process of Payment Handler

SET Related Module checks the SET Business Error in StatusCode in SET PRes message. When SET Transaction Error occurs, SET Related Module creates ErrorResponse Message which is included SET PRes as PaySchemePackagedContent and ErrorCode as "BusinessError" and returns it to OAC. OAC creates Payment Response Block after gets the SET scheme specific receipt in InquireProcessState/Response, and sends it to the Consumer.

Kawatsura

Informational

[Page 53]

## (2) Process of Consumer

SET Related Module conducts the same process as in the process that Consumer receives Payment Response Block.

10. Security Considerations

In the IOTP, Merchant and Payment Handler may exist in different domains. So, if the Merchant passes the payment related information to the Payment Handler via the Consumer, the payment security level may depend on the IOTP. If you want to avoid this, you will need to check integrity of these data by using out-of-band communication between the Merchant and the Payment Handler. In this case, the security level depends on the communication path between them.

11. References

The following books provide essential background material. Readers are strongly encouraged to consult these references for more information.

| [BASE64]           | Base64 Content-Transfer-Encoding. A method of<br>transporting binary data defined by MIME. See: RFC<br>2045: Multipurpose Internet Mail Extensions (MIME)<br>Part One: Format of Internet Message Bodies. N.<br>Freed & N.Borenstein. November 1996. |
|--------------------|------------------------------------------------------------------------------------------------------------------------------------------------------------------------------------------------------------------------------------------------------|
| [RFC 2801]         | Burdett, D., "Internet Open Trading Protocol -<br>IOTP, Version 1.0", RFC 2081, April 2000.                                                                                                                                                          |
| [SET]              | <pre>SET Secure Electronic Transaction (TM) , Version 1.0, May 31, 1997 Book 1: Business Description Book 2: Programmer's Guide Book 3: Formal Protocol Definition</pre>                                                                             |
| [SET EIG]          | External Interface Guide to SET Secure Electronic Transaction, Sep 24, 1997.                                                                                                                                                                         |
| [SJR]              | "SET Secure Electronic Transaction Specification"<br>Support for Japanese Requirements, Mar 16, 1998.                                                                                                                                                |
| [IOTP Payment API] | Hans, W., et al., "Payment API for v1.0 Internet<br>Open Trading Protocol (IOTP)", Work in Progress.                                                                                                                                                 |

Kawatsura

Informational

[Page 54]

- [ISO4217] ISO 4217: Codes for the Representation of Currencies. Available from ANSI or ISO.
- [XML] Extensible Mark Up Language. A W3C recommendation. See http://www.w3.org/TR/1998/REC-xml-19980210 for the 10 February 1998 version.

12. IANA Considerations

This document does not ask for any action from IANA. It references an existing registry, iotp-codes, where at the time of publication of this RFC the following BrandID's are registered:

Amex, Dankort, JCB, Maestro, MasterCard, MICOS, VISA, atCredits, EZpay, GeldKarte, Mondex, paybox

13. Acknowledgement

The author of this document appreciates the following contributors to this protocol (in alphabetic order of company) without which it could not have been developed.

| Andrew Drapp | Hitachi Europe, | Ltd. |
|--------------|-----------------|------|
|--------------|-----------------|------|

David Burdett Commerce One (ex. Mondex International)

Donald Eastlake 3rd Motorola (ex. IBM)

Hans-Bernhard Beykirch SIZ

John Wankmuller MasterCard International

Mark Linehan IBM

Richad D. Brown Kedemon (ex. Globe SET)

SIZ

Werner Hans

14. Author's Address

Yoshiaki Kawatsura Hitachi, Ltd. 890 Kashimada Saiwai-ku Kawasaki-shi Kanagawa, 212-8567 Japan

EMail: kawatura@bisd.hitachi.co.jp

Kawatsura

Informational

[Page 55]

### 15. Full Copyright Statement

Copyright (C) The Internet Society (2003). All Rights Reserved.

This document and translations of it may be copied and furnished to others, and derivative works that comment on or otherwise explain it or assist in its implementation may be prepared, copied, published and distributed, in whole or in part, without restriction of any kind, provided that the above copyright notice and this paragraph are included on all such copies and derivative works. However, this document itself may not be modified in any way, such as by removing the copyright notice or references to the Internet Society or other Internet organizations, except as needed for the purpose of developing Internet standards in which case the procedures for copyrights defined in the Internet Standards process must be followed, or as required to translate it into languages other than English.

The limited permissions granted above are perpetual and will not be revoked by the Internet Society or its successors or assigns.

This document and the information contained herein is provided on an "AS IS" basis and THE INTERNET SOCIETY AND THE INTERNET ENGINEERING TASK FORCE DISCLAIMS ALL WARRANTIES, EXPRESS OR IMPLIED, INCLUDING BUT NOT LIMITED TO ANY WARRANTY THAT THE USE OF THE INFORMATION HEREIN WILL NOT INFRINGE ANY RIGHTS OR ANY IMPLIED WARRANTIES OF MERCHANTABILITY OR FITNESS FOR A PARTICULAR PURPOSE.

Acknowledgement

Funding for the RFC Editor function is currently provided by the Internet Society.

Kawatsura

Informational

[Page 56]